

Third Party Review Organization Performance Report

Table of Contents

Introduction and Review Timeline Description	2
Definitions	4
Names of Third Party Review Organizations	6
Third Party Performance Data	7
Initial Third Party Review Time	7
Third Party Hold Time	10
Total Third Party Review Time	13
Total FDA Review Time	16
Total Time to Decision from FDA Receipt	19
Total Time to Decision from Third Party Receipt	22
All Third Party Review Organizations	25
AABB (AABB)	28
Accelerated Device Approval Services, LLC (ADAS)	29
Biomarkers and Diagnostics Consulting, LLC (BDC)	32
Center for Measurement Standards of Industrial (CMSI)	33
New York State Department of Health (NYSDOH)	34
Nordic Institute of Dental Materials (NIOM)	35
Regulatory Technology Services, LLC (RTS)	36
Third Party Review Group, LLC (TPRG)	39
TUV SUD America Inc. (TUV)	42
Change Log	45

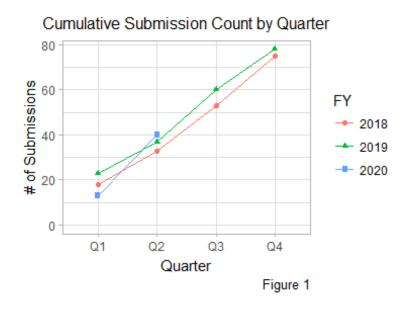


Introduction and Review Timeline Description

The Accredited Persons Program was created by the FDA Modernization Act of 1997 (FDAMA) to improve the efficiency and timeliness of FDA's 510(k) process. Under the program, FDA accredits Third Parties (Accredited Persons) that are authorized to conduct the primary review of 510(k)s for eligible devices. Under MDUFA IV, the FDA committed to publishing the performance of individual accredited Third Parties with at least five completed submissions on the Web (e.g., average number of holds, average time to final decision). A summary of Third Party Performance Metrics will be posted on a quarterly basis. This report contains data from FY 2018, Q1 through FY 2020, Q2 (October 1, 2017 through March 31, 2020). The number of Third Party Review Organizations with at least 5 completed submissions for each Fiscal Year is shown below:

FY2018	FY2019	FY2020	FY2021	FY2022
3	3	1	0	0

The cumulative number of Third Party 510(k) submissions accepted by Quarter for each Fiscal Year is shown below:

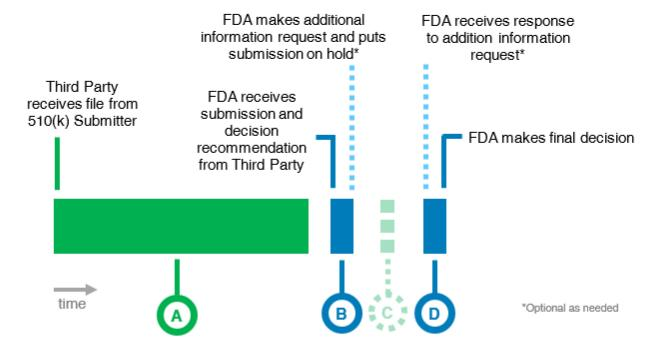


Page 2 of 45 www.fda.gov



A Third Party 510(k) submission goes through four different stages before a final decision is made by FDA.

- Stage A The Third Party receives the file from the 510(k) Submitter, reviews the file, and sends the file and its decision recommendation to FDA.
- Stage B FDA reviews the submission to ensure that the Third Party has submitted all the information needed to make a final decision. If more information is needed, FDA makes a request of additional information, notifies the Third Party, and puts the submission on hold.
- Stage C (Optional) The Third Party reviews FDA's request for additional
 information and notifies the 510(k) submitter. The Third Party responds to FDA's
 deficiencies, updating the review memo and submission as necessary. The
 submission is considered on hold until FDA receives a complete response to its
 request for additional information.
- Stage D FDA reviews the additional information and makes a final decision.



Page 3 of 45 www.fda.gov



Definitions

1) Initial Third Party Review Time:

- = Date FDA receives Third Party submission
- Date Third Party receives the file from the 510(k) Submitter

Elapsed time in days for the Third Party to review the 510(k) Submitter's file and determine its decision recommendation for a final MDUFA IV decision (SE or NSE). The elapsed time includes the time needed for the 510(k) Submitter to resolve deficiencies. The Third Party provides the Submitter's file, its associated Third Party review documentation and its decision recommendation to FDA.

2) Third Party Hold Time:

- = Date FDA receives response to request for additional information
- Date FDA makes decision to put submission on hold

Elapsed time in days for the Third Party to respond to a request for additional information from FDA for a final MDUFA IV decision (SE or NSE). If the Third Party does not receive a request for additional information, *Third Party Hold Time* is set to 0 days. If the file is placed on hold more than once, this is the total number of days the file has been on hold.

3) Total Third Party Review Time:

= Initial Third Party Review Time + Third Party Hold Time

Elapsed time in days for a Third Party to review a file from a 510(k) Submitter, including the time it is on hold for a final MDUFA IV decision (SE or NSE).

4) Total FDA Review Time:

- = Date FDA makes Final Decision Date FDA receives Third Party Submission
- Third Party Hold Time

Elapsed time in days for FDA to provide a final MDUFA IV decision (SE or NSE) to a Third Party submission. By statute, FDA must provide a final MDUFA IV decision in 30 days. *Total FDA Review Time* does not include the number of days that a submission is on hold waiting for additional information from the Third Party.

5) Total Time to Decision from FDA Receipt:

= Total FDA Review Time + Third Party Hold Time

Elapsed time in days between FDA's receipt of a Third Party submission and FDA's final MDUFA IV decision (SE or NSE). *Total Time to Decision from FDA Receipt* includes *Third Party Hold Time*, while *Total FDA Review Time* does not. For non-Third Party files, *Total Time to Decision from FDA Receipt* is called Total Time to Decision (TTD).

Page 4 of 45 www.fda.gov



6) Total Time to Decision from Third Party Receipt:

= Total Third Party Review Time + Total FDA Review Time

Elapsed time in days for FDA and a Third Party to provide a final MDUFA IV decision (SE or NSE) to a submitter. *Total Time to Decision from Third Party Receipt* spans the entire lifecycle of a TP submission.

Page 5 of 45 www.fda.gov



Names of Third Party Review Organizations

All 3PROs All Third Party Review Organizations

AABB AABB

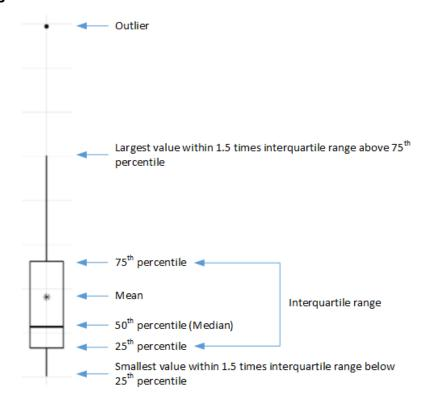
ADAS Accelerated Device Approval Services, LLC
BDC Biomarkers and Diagnostics Consulting, LLC
CMSI Center for Measurement Standards of Industrial

NYSDOH New York State Department of Health NIOM Nordic Institute of Dental Materials RTS Regulatory Technology Services, LLC

TPRG Third Party Review Group, LLC

TUV SUD America Inc.

Box Plot Legend:



Box Plot Sources:

Tukey (John W. Tukey (1977). Exploratory Data Analysis. Addison-Wesley.)

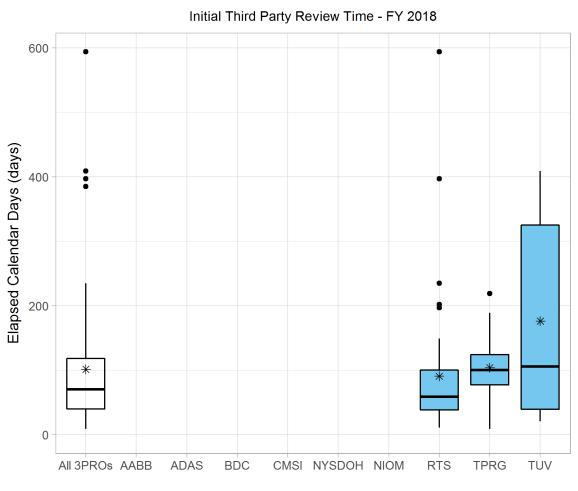
 $\hbox{H. Wickham. ggplot2: Elegant Graphics for Data Analysis. Springer-Verlag New York, 2016.}\\$

Page 6 of 45 www.fda.gov



Third Party Performance Data

Initial Third Party Review Time



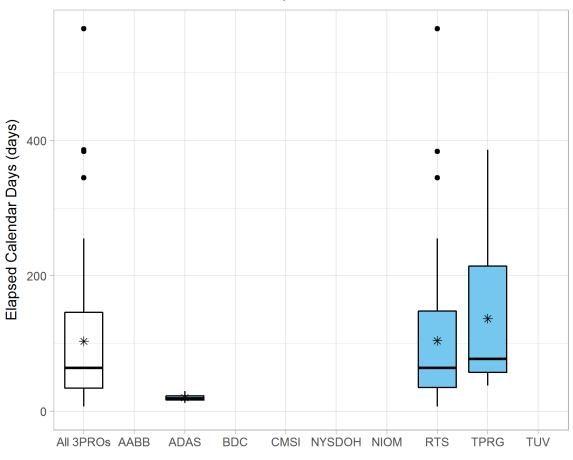
Third Party Review Organization

Figure 2

Page 7 of 45 www.fda.gov





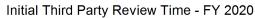


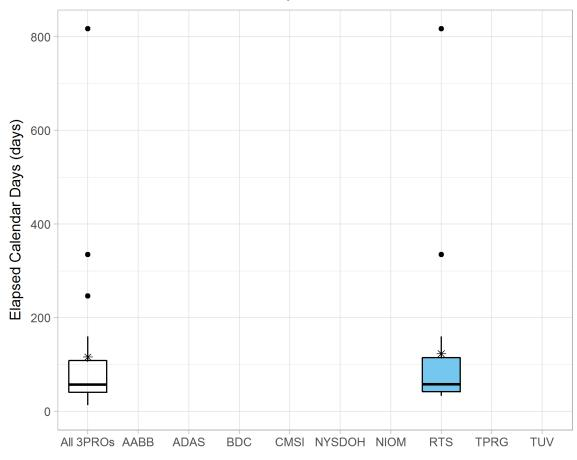
Third Party Review Organization

Figure 3

Page 8 of 45 www.fda.gov







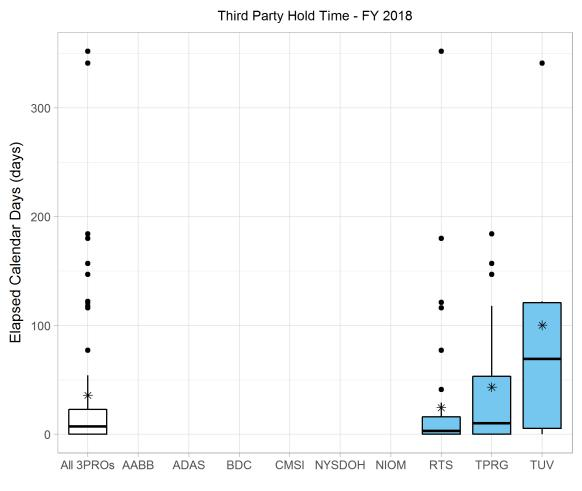
Third Party Review Organization

Figure 4

Page 9 of 45 www.fda.gov



Third Party Hold Time

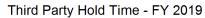


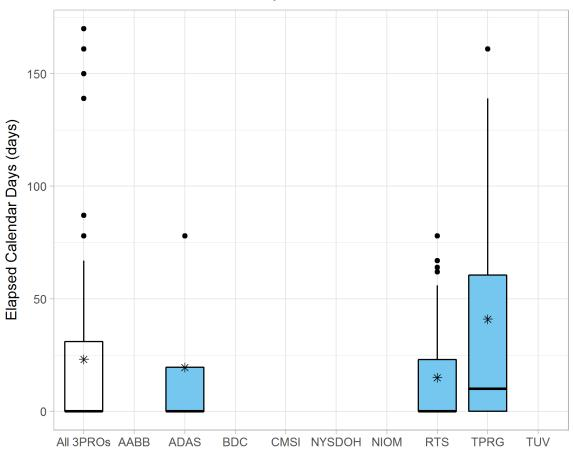
Third Party Review Organization

Figure 5

Page 10 of 45 www.fda.gov





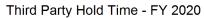


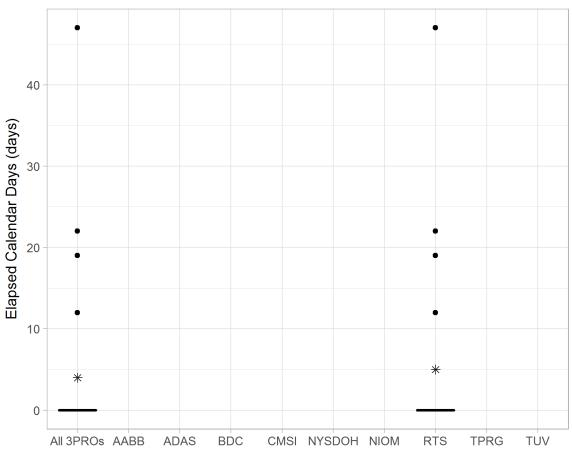
Third Party Review Organization

Figure 6

Page 11 of 45 www.fda.gov







Third Party Review Organization

Figure 7

Page 12 of 45 www.fda.gov



Total Third Party Review Time

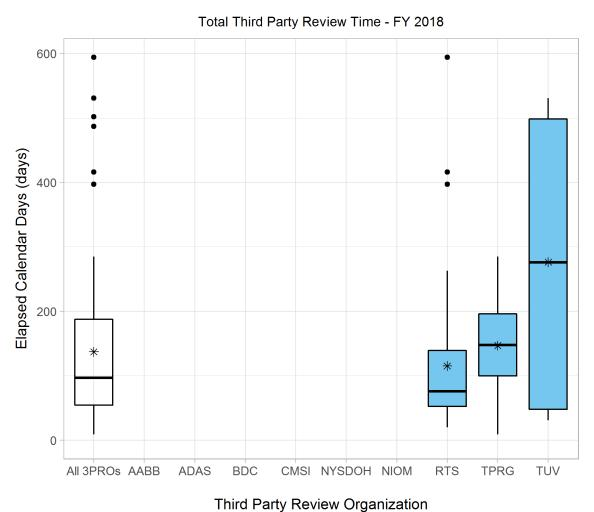
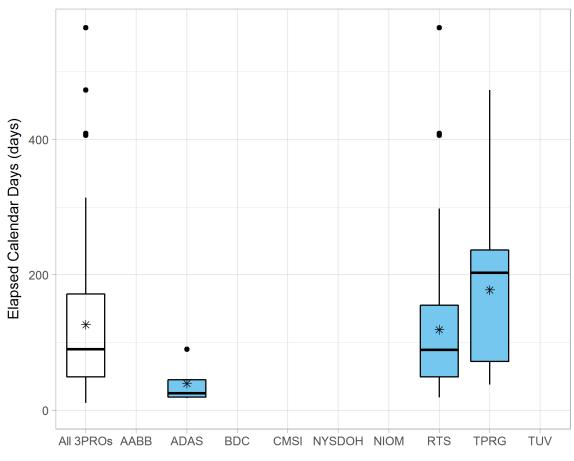


Figure 8

Page 13 of 45 www.fda.gov







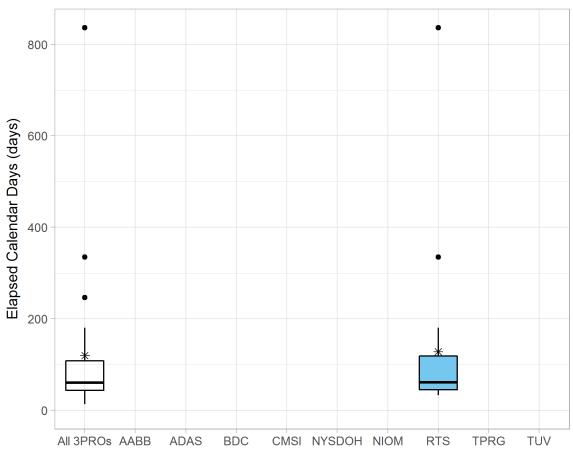
Third Party Review Organization

Figure 9

Page 14 of 45 www.fda.gov







Third Party Review Organization

Figure 10

Page 15 of 45 www.fda.gov



Total FDA Review Time

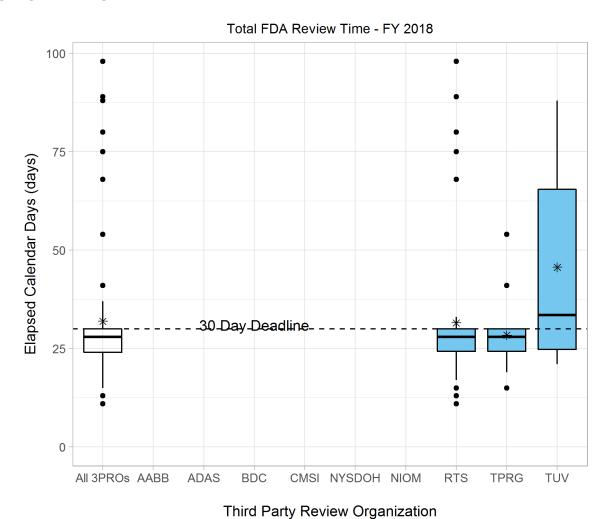


Figure 11

Page 16 of 45 www.fda.gov



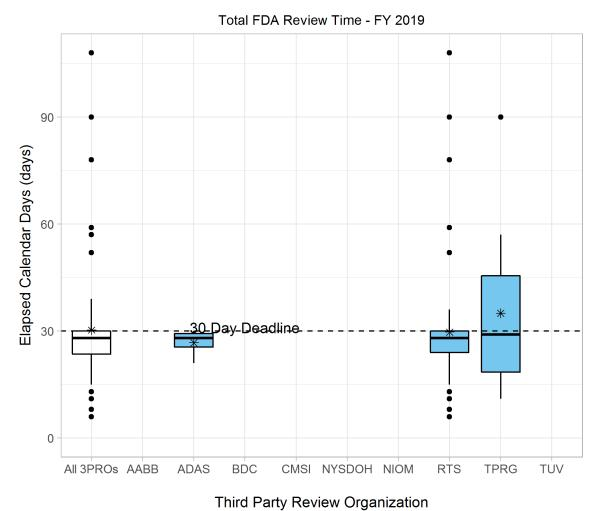


Figure 12

Page 17 of 45 www.fda.gov



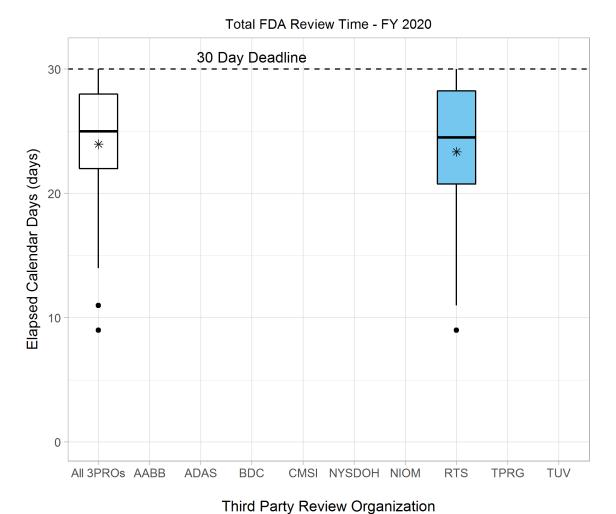
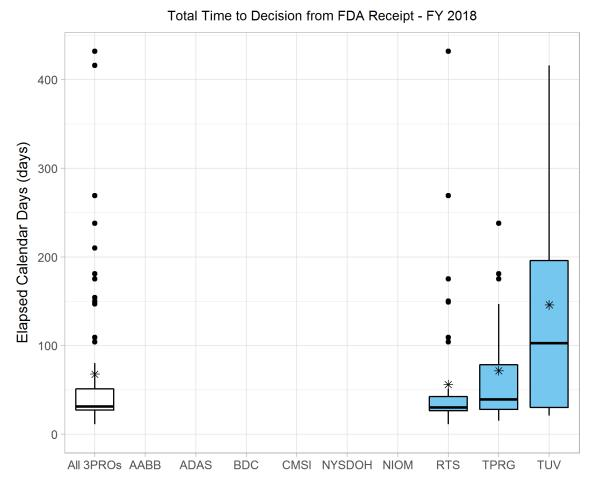


Figure 13

Page 18 of 45 www.fda.gov



Total Time to Decision from FDA Receipt

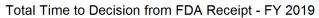


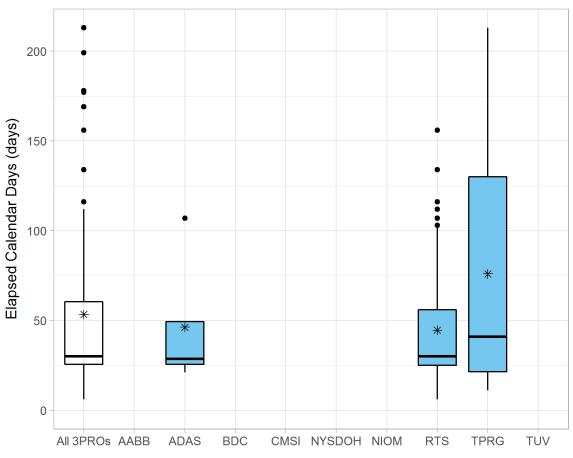
Third Party Review Organization

Figure 14

Page 19 of 45 www.fda.gov





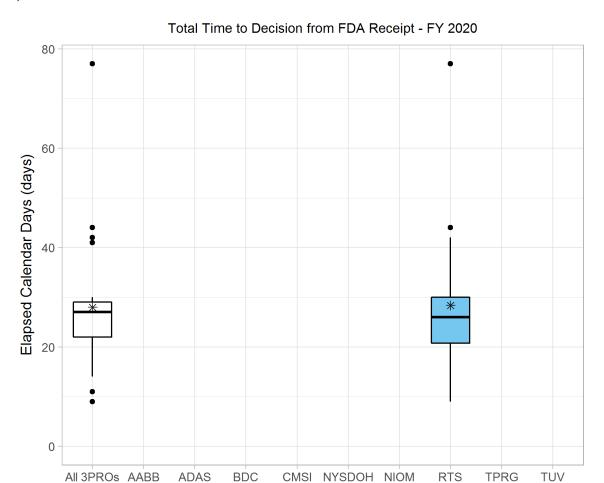


Third Party Review Organization

Figure 15

Page 20 of 45 www.fda.gov





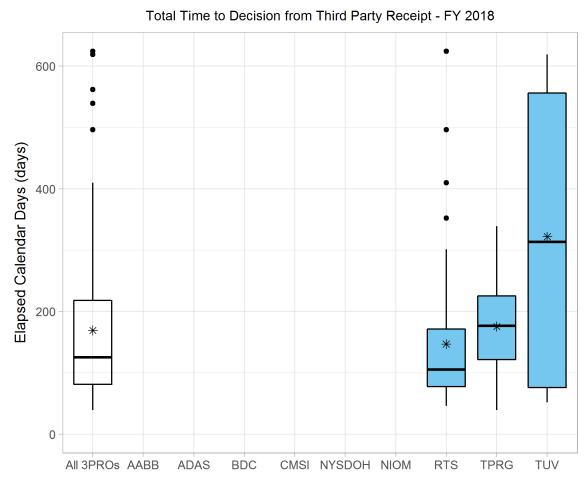
Third Party Review Organization

Figure 16

Page 21 of 45 www.fda.gov



Total Time to Decision from Third Party Receipt



Third Party Review Organization

Figure 17

Page 22 of 45 www.fda.gov



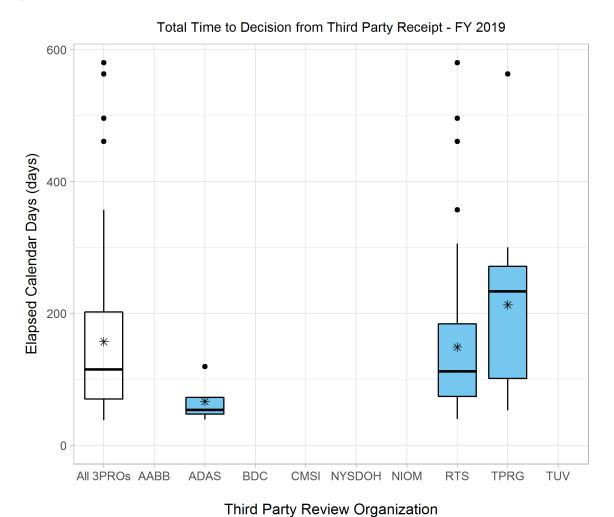
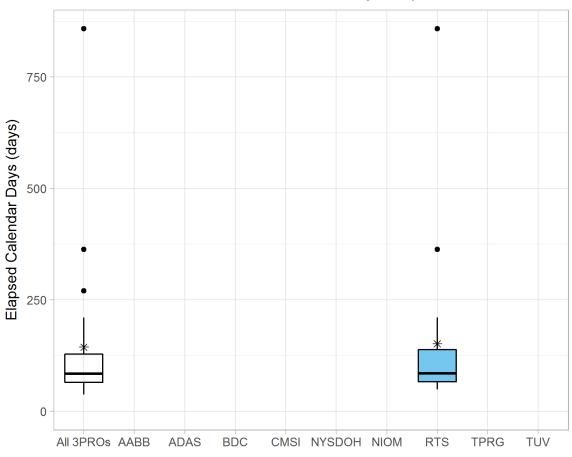


Figure 18

Page 23 of 45 www.fda.gov







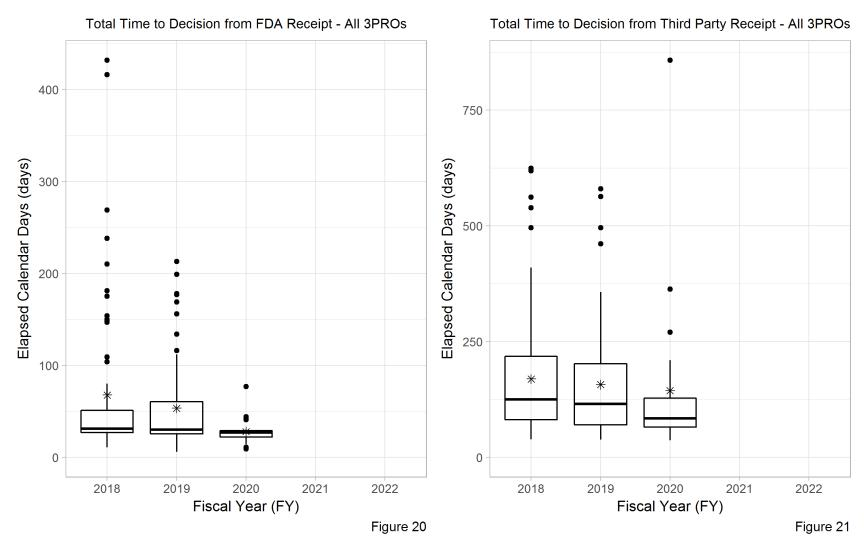
Third Party Review Organization

Figure 19

Page 24 of 45 www.fda.gov



All Third Party Review Organizations



Page 25 of 45 www.fda.gov

Version 1 of FY2020, Q2



Table 1.1: Third Party 510(k) MDUFA IV Decision Performance Goals - All Third Party Review Organizations.

Performance Metric	FY2018	FY2019	FY2020	FY2021	FY2022
Total Third Party 510(k) Submissions Accepted	75	78	40		
Non-MDUFA IV Final Decisions: Withdrawn or Deleted (%)	5 (7%)	7 (9%)	1 (2%)		
MDUFA IV Final Decisions: SE or NSE (%)	70 (93%)	71 (91%)	25 (62%)		
Pending Final Decision for less than 30 FDA days (%)	0 (0%)	0 (0%)	14 (35%)		
Pending Final Decision for more than 30 FDA days (%)	0 (0%)	0 (0%)	0 (0%)		
Current Performance: Third Party Submissions that received MDUFA IV Final Decisions (SE or NSE) within 30 FDA Days (%)	83%	86%	100%		
Average Holds					
Third Party Submission with a Final Decision	75	78	26		
Total # Requests for Additional Information (Holds)	43	34	4		
Average # Requests for Additional Information per Submission	0.57	0.44	0.15		
Third Party Recommendation and Final Decision Agreement					
Third Party Submissions with a Final Decision	75	78	26		
Third Party SE Recommendations	75	78	26		
Third Party NSE Recommendations	0	0	0		
Third Party SE Recommendations with a Final Decision	75	78	26		
MDUFA IV Final Decision					
SE	69	69	23		
NSE	1	2	2		
Non-MDUFA IV Final Decision					
Withdrawn	3	5	1		
Deleted	2	2	0		
Third Party NSE Recommendations with a Final Decision	0	0	0		
MDUFA IV Final Decision					
SE	0	0	0		
NSE	0	0	0		
Non-MDUFA IV Final Decision					
Withdrawn	0	0	0		
Deleted	0	0	0		

Page 26 of 45 www.fda.gov





Table 1.2: Third Party 510(k) MDUFA IV Decision Performance Goals - All Third Party Review Organizations.

Performance Metric	FY2018	FY2019	FY2020	FY2021	FY2022
Average Initial Third Party Review Time (Calendar Days)	102	104	116		
25th Percentile Initial Third Party Review Time	39	34	40		
50th Percentile Initial Third Party Review Time	70	64	57		
75th Percentile Initial Third Party Review Time	119	146	108		
Maximum Initial Third Party Review Time	594	565	817		
Average Third Party Hold Time (Calendar Days)	36	24	4		
25th Percentile Third Party Hold Time	0	0	0		
50th Percentile Third Party Hold Time	7	0	0		
75th Percentile Third Party Hold Time	23	31	0		
Maximum Third Party Hold Time	352	170	47		
Average Total Third Party Review Time (Calendar Days)	138	127	120		
25th Percentile Total Third Party Review Time	54	49	43		
50th Percentile Total Third Party Review Time	97	90	60		
75th Percentile Total Third Party Review Time	189	172	108		
Maximum Total Third Party Review Time	594	565	836		
Average Total FDA Review Time (Calendar Days)	32	31	24		
25th Percentile Total FDA Review Time	24	24	22		
50th Percentile Total FDA Review Time	28	28	25		
75th Percentile Total FDA Review Time	30	30	28		
Maximum Total FDA Review Time	98	108	30		
Average Total Time to Decision from FDA Receipt (Calendar Days)	68	54	28		
25th Percentile Total TTD from FDA Receipt	27	26	22		
50th Percentile Total TTD from FDA Receipt	31	30	27		
75th Percentile Total TTD from FDA Receipt	51	61	29		
Maximum Total TTD from FDA Receipt	432	213	77		
Average Total Time to Decision from Third Party Receipt (Calendar Days)	170	158	144		
25th Percentile Total TTD from Third Party Receipt	81	70	65		
50th Percentile Total TTD from Third Party Receipt	125	115	84		
75th Percentile Total TTD from Third Party Receipt	218	202	128		
Maximum Total TTD from Third Party Receipt	624	580	858		

Page 27 of 45 www.fda.gov



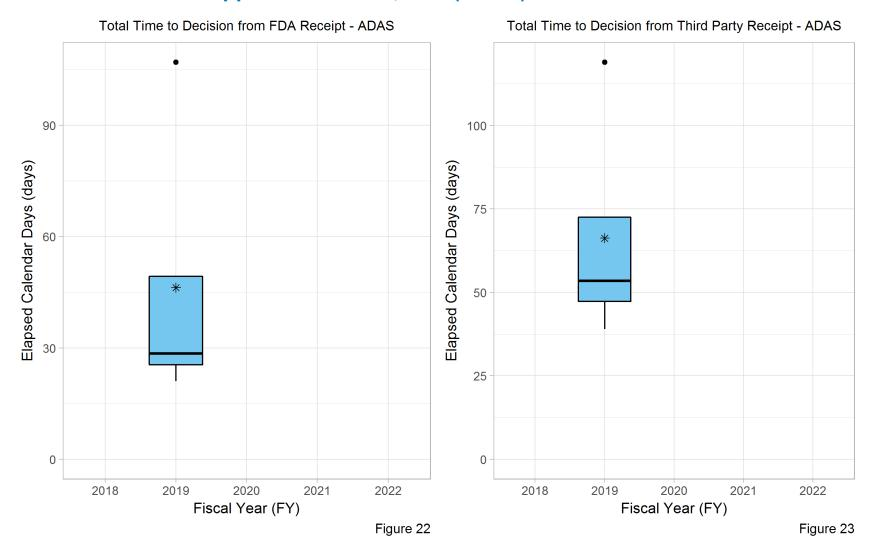
AABB (AABB)

This Third Party Review Organization had fewer than 5 completed submissions for each Fiscal Year in the current reporting period.

Page 28 of 45 www.fda.gov



Accelerated Device Approval Services, LLC (ADAS)



Page 29 of 45 www.fda.gov





Table 2.1: Third Party 510(k) MDUFA IV Decision Performance Goals - Accelerated Device Approval Services, LLC (ADAS).

Total Third Party 510(k) Submissions Accepted Non-MDUFA IV Final Decisions: Withdrawn or Deleted (%) MDUFA IV Final Decisions: SE or NSE (%)	6 2 (33%) 4 (67%) 0 (0%)		
MDUFA IV Final Decisions: SE or NSE (%)	4 (67%)		
· /	, ,		
	0 (0%)		
Pending Final Decision for less than 30 FDA days (%)	0 (0 /0)		
Pending Final Decision for more than 30 FDA days (%)	0 (0%)		
Current Performance: Third Party Submissions that received MDUFA IV Final Decisions (SE or NSE) within 30 FDA Days (%)	100%		
Average Holds			
Third Party Submission with a Final Decision	6		
Total # Requests for Additional Information (Holds)	2		
Average # Requests for Additional Information per Submission	0.33		
Third Party Recommendation and Final Decision Agreement			
Third Party Submissions with a Final Decision	6		
Third Party SE Recommendations	6		
Third Party NSE Recommendations	0		
Third Party SE Recommendations with a Final Decision	6		
MDUFA IV Final Decision			
SE	4		
NSE	0		
Non-MDUFA IV Final Decision			
Withdrawn	2		
Deleted	0		
Third Party NSE Recommendations with a Final Decision	0		
MDUFA IV Final Decision			
SE	0		
NSE	0		
Non-MDUFA IV Final Decision			
Withdrawn	0		
Deleted	0		

Page 30 of 45 www.fda.gov

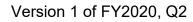




Table 2.2: Third Party 510(k) MDUFA IV Decision Performance Goals - Accelerated Device Approval Services, LLC (ADAS).

Performance Metric	FY2018	FY2019	FY2020	FY2021	FY2022
Average Initial Third Party Review Time (Calendar Days)		20			
25th Percentile Initial Third Party Review Time		15			
50th Percentile Initial Third Party Review Time		19			
75th Percentile Initial Third Party Review Time		25			
Maximum Initial Third Party Review Time		30			
Average Third Party Hold Time (Calendar Days)		20			
25th Percentile Third Party Hold Time		0			
50th Percentile Third Party Hold Time		0			
75th Percentile Third Party Hold Time		39			
Maximum Third Party Hold Time		78			
Average Total Third Party Review Time (Calendar Days)		40			
25th Percentile Total Third Party Review Time		19			
50th Percentile Total Third Party Review Time		25			
75th Percentile Total Third Party Review Time		60			
Maximum Total Third Party Review Time		90			
Average Total FDA Review Time (Calendar Days)		27			
25th Percentile Total FDA Review Time		24			
50th Percentile Total FDA Review Time		28			
75th Percentile Total FDA Review Time		30			
Maximum Total FDA Review Time		30			
Average Total Time to Decision from FDA Receipt (Calendar Days)		47			
25th Percentile Total TTD from FDA Receipt		24			
50th Percentile Total TTD from FDA Receipt		29			
75th Percentile Total TTD from FDA Receipt		69			
Maximum Total TTD from FDA Receipt		107			
Average Total Time to Decision from Third Party Receipt (Calendar Days)		67			
25th Percentile Total TTD from Third Party Receipt		45			
50th Percentile Total TTD from Third Party Receipt		54			
75th Percentile Total TTD from Third Party Receipt		88			
Maximum Total TTD from Third Party Receipt		119			

Page 31 of 45 www.fda.gov



Biomarkers and Diagnostics Consulting, LLC (BDC)

This Third Party Review Organization had fewer than 5 completed submissions for each Fiscal Year in the current reporting period.

Page 32 of 45 www.fda.gov



Center for Measurement Standards of Industrial (CMSI)

This Third Party Review Organization had fewer than 5 completed submissions for each Fiscal Year in the current reporting period.

Page 33 of 45 www.fda.gov



New York State Department of Health (NYSDOH)

This Third Party Review Organization had fewer than 5 completed submissions for each Fiscal Year in the current reporting period.

Page 34 of 45 www.fda.gov





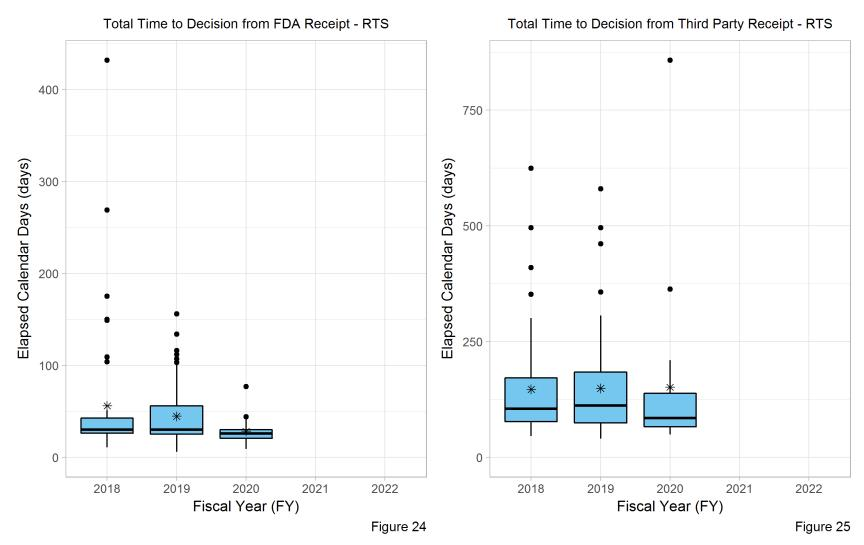
Nordic Institute of Dental Materials (NIOM)

This Third Party Review Organization had fewer than 5 completed submissions for each Fiscal Year in the current reporting period.

Page 35 of 45 www.fda.gov



Regulatory Technology Services, LLC (RTS)



Page 36 of 45 www.fda.gov

Version 1 of FY2020, Q2



Table 3.1: Third Party 510(k) MDUFA IV Decision Performance Goals - Regulatory Technology Services, LLC (RTS).

Performance Metric	FY2018	FY2019	FY2020	FY2021	FY2022
Total Third Party 510(k) Submissions Accepted	49	56	28		
Non-MDUFA IV Final Decisions: Withdrawn or Deleted (%)	3 (6%)	3 (5%)	0 (0%)		
MDUFA IV Final Decisions: SE or NSE (%)	46 (94%)	53 (95%)	20 (71%)		
Pending Final Decision for less than 30 FDA days (%)	0 (0%)	0 (0%)	8 (29%)		
Pending Final Decision for more than 30 FDA days (%)	0 (0%)	0 (0%)	0 (0%)		
Current Performance: Third Party Submissions that received MDUFA IV Final Decisions (SE or NSE) within 30 FDA Days (%)	85%	89%	100%		
Average Holds					
Third Party Submission with a Final Decision	49	56	20		
Total # Requests for Additional Information (Holds)	27	23	4		
Average # Requests for Additional Information per Submission	0.55	0.41	0.2		
Third Party Recommendation and Final Decision Agreement					
Third Party Submissions with a Final Decision	49	56	20		
Third Party SE Recommendations	49	56	20		
Third Party NSE Recommendations	0	0	0		
Third Party SE Recommendations with a Final Decision	49	56	20		
MDUFA IV Final Decision					
SE	46	52	19		
NSE	0	1	1		
Non-MDUFA IV Final Decision					
Withdrawn	3	2	0		
Deleted	0	1	0		
Third Party NSE Recommendations with a Final Decision	0	0	0		
MDUFA IV Final Decision					
SE	0	0	0		
NSE	0	0	0		
Non-MDUFA IV Final Decision					
Withdrawn	0	0	0		
Deleted	0	0	0		

Page 37 of 45 www.fda.gov



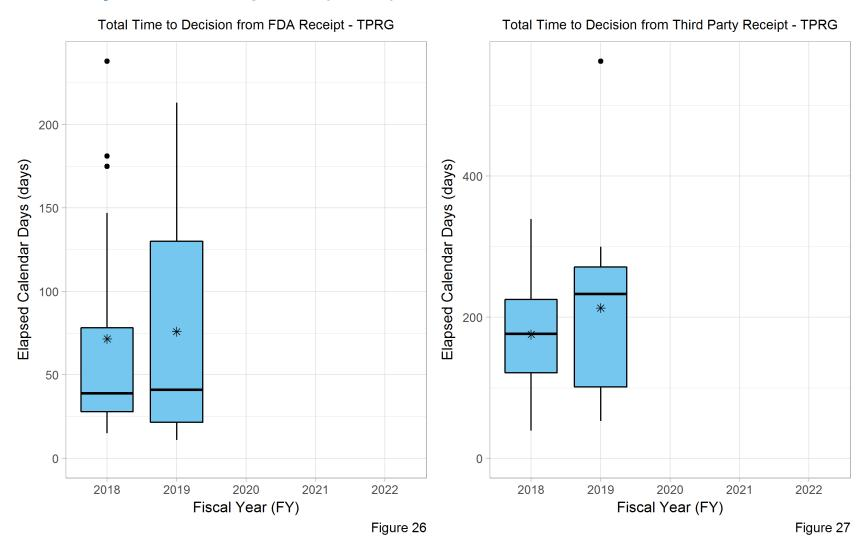
Table 3.2: Third Party 510(k) MDUFA IV Decision Performance Goals - Regulatory Technology Services, LLC (RTS).

Performance Metric	FY2018	FY2019	FY2020	FY2021	FY2022
Average Initial Third Party Review Time (Calendar Days)	91	105	123		
25th Percentile Initial Third Party Review Time	38	35	41		
50th Percentile Initial Third Party Review Time	59	64	58		
75th Percentile Initial Third Party Review Time	102	148	121		
Maximum Initial Third Party Review Time	594	565	817		
Average Third Party Hold Time (Calendar Days)	25	15	5		
25th Percentile Third Party Hold Time	0	0	0		
50th Percentile Third Party Hold Time	3	0	0		
75th Percentile Third Party Hold Time	16	23	0		
Maximum Third Party Hold Time	352	78	47		
Average Total Third Party Review Time (Calendar Days)	116	120	128		
25th Percentile Total Third Party Review Time	52	49	44		
50th Percentile Total Third Party Review Time	76	89	61		
75th Percentile Total Third Party Review Time	140	155	129		
Maximum Total Third Party Review Time	594	565	836		
Average Total FDA Review Time (Calendar Days)	32	30	24		
25th Percentile Total FDA Review Time	24	24	21		
50th Percentile Total FDA Review Time	28	28	25		
75th Percentile Total FDA Review Time	30	30	29		
Maximum Total FDA Review Time	98	108	30		
Average Total Time to Decision from FDA Receipt (Calendar Days)	56	45	29		
25th Percentile Total TTD from FDA Receipt	26	25	21		
50th Percentile Total TTD from FDA Receipt	30	30	26		
75th Percentile Total TTD from FDA Receipt	43	56	30		
Maximum Total TTD from FDA Receipt	432	156	77		
Average Total Time to Decision from Third Party Receipt (Calendar Days)	147	149	152		
25th Percentile Total TTD from Third Party Receipt	77	74	66		
50th Percentile Total TTD from Third Party Receipt	105	112	85		
75th Percentile Total TTD from Third Party Receipt	172	184	149		
Maximum Total TTD from Third Party Receipt	624	580	858		

Page 38 of 45 www.fda.gov



Third Party Review Group, LLC (TPRG)



Page 39 of 45 www.fda.gov

Version 1 of FY2020, Q2



Table 4.1: Third Party 510(k) MDUFA IV Decision Performance Goals - Third Party Review Group, LLC (TPRG).

Performance Metric	FY2018	FY2019	FY2020	FY2021	FY2022
Total Third Party 510(k) Submissions Accepted	19	13			
Non-MDUFA IV Final Decisions: Withdrawn or Deleted (%)	1 (5%)	2 (15%)			
MDUFA IV Final Decisions: SE or NSE (%)	18 (95%)	11 (85%)			
Pending Final Decision for less than 30 FDA days (%)	0 (0%)	0 (0%)			
Pending Final Decision for more than 30 FDA days (%)	0 (0%)	0 (0%)			
Current Performance: Third Party Submissions that received MDUFA IV Final Decisions (SE or NSE) within 30 FDA Days (%)	89%	64%			
Average Holds					
Third Party Submission with a Final Decision	19	13			
Total # Requests for Additional Information (Holds)	11	7			
Average # Requests for Additional Information per Submission	0.58	0.54			
Third Party Recommendation and Final Decision Agreement					
Third Party Submissions with a Final Decision	19	13			
Third Party SE Recommendations	19	13			
Third Party NSE Recommendations	0	0			
Third Party SE Recommendations with a Final Decision	19	13			
MDUFA IV Final Decision					
SE	18	10			
NSE	0	1			
Non-MDUFA IV Final Decision					
Withdrawn	0	1			
Deleted	1	1			
Third Party NSE Recommendations with a Final Decision	0	0			
MDUFA IV Final Decision					
SE	0	0			
NSE	0	0			
Non-MDUFA IV Final Decision					
Withdrawn	0	0			
Deleted	0	0			

Page 40 of 45 www.fda.gov






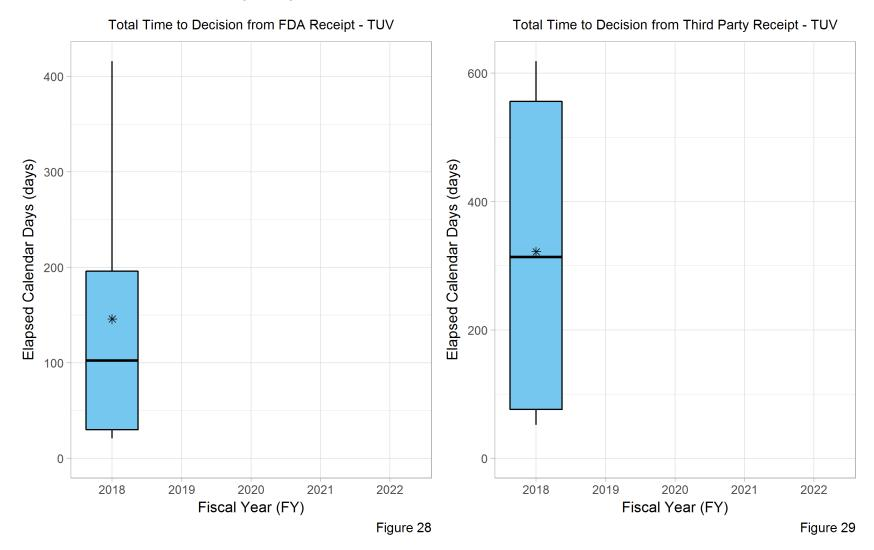
Table 4.2: Third Party 510(k) MDUFA IV Decision Performance Goals - Third Party Review Group, LLC (TPRG).

Performance Metric	FY2018	FY2019	FY2020	FY2021	FY2022
Average Initial Third Party Review Time (Calendar Days)	104	137			
25th Percentile Initial Third Party Review Time	76	58			
50th Percentile Initial Third Party Review Time	100	77			
75th Percentile Initial Third Party Review Time	126	215			
Maximum Initial Third Party Review Time	219	386			
Average Third Party Hold Time (Calendar Days)	44	41			
25th Percentile Third Party Hold Time	0	0			
50th Percentile Third Party Hold Time	10	10			
75th Percentile Third Party Hold Time	54	61			
Maximum Third Party Hold Time	184	161			
Average Total Third Party Review Time (Calendar Days)	147	178			
25th Percentile Total Third Party Review Time	99	72			
50th Percentile Total Third Party Review Time	148	203			
75th Percentile Total Third Party Review Time	198	237			
Maximum Total Third Party Review Time	285	473			
Average Total FDA Review Time (Calendar Days)	29	35			
25th Percentile Total FDA Review Time	24	19			
50th Percentile Total FDA Review Time	28	29			
75th Percentile Total FDA Review Time	30	46			
Maximum Total FDA Review Time	54	90			
Average Total Time to Decision from FDA Receipt (Calendar Days)	72	76			
25th Percentile Total TTD from FDA Receipt	28	22			
50th Percentile Total TTD from FDA Receipt	39	41			
75th Percentile Total TTD from FDA Receipt	80	130			
Maximum Total TTD from FDA Receipt	238	213			
Average Total Time to Decision from Third Party Receipt (Calendar Days)	176	213			
25th Percentile Total TTD from Third Party Receipt	119	101			
50th Percentile Total TTD from Third Party Receipt	177	233			
75th Percentile Total TTD from Third Party Receipt	227	271			
Maximum Total TTD from Third Party Receipt	339	563			

Page 41 of 45 www.fda.gov



TUV SUD America Inc. (TUV)



Page 42 of 45 www.fda.gov





Table 5.1: Third Party 510(k) MDUFA IV Decision Performance Goals - TUV SUD America Inc. (TUV).

Performance Metric	FY2018	FY2019	FY2020	FY2021	FY2022
Total Third Party 510(k) Submissions Accepted	7				
Non-MDUFA IV Final Decisions: Withdrawn or Deleted (%)	1 (14%)				
MDUFA IV Final Decisions: SE or NSE (%)	6 (86%)				
Pending Final Decision for less than 30 FDA days (%)	0 (0%)				
Pending Final Decision for more than 30 FDA days (%)	0 (0%)				
Current Performance: Third Party Submissions that received MDUFA IV Final Decisions (SE or NSE) within 30 FDA Days (%)	50%				
Average Holds					
Third Party Submission with a Final Decision	7				
Total # Requests for Additional Information (Holds)	5				
Average # Requests for Additional Information per Submission	0.71				
Third Party Recommendation and Final Decision Agreement					
Third Party Submissions with a Final Decision	7				
Third Party SE Recommendations	7				
Third Party NSE Recommendations	0				
Third Party SE Recommendations with a Final Decision	7				
MDUFA IV Final Decision					
SE	5				
NSE	1				
Non-MDUFA IV Final Decision					
Withdrawn	0				
Deleted	1				
Third Party NSE Recommendations with a Final Decision	0				
MDUFA IV Final Decision					
SE	0				
NSE	0				
Non-MDUFA IV Final Decision					
Withdrawn	0				
Deleted	0				

Page 43 of 45 www.fda.gov






Table 5.2: Third Party 510(k) MDUFA IV Decision Performance Goals - TUV SUD America Inc. (TUV).

Performance Metric	FY2018	FY2019	FY2020	FY2021	FY2022
Average Initial Third Party Review Time (Calendar Days)	177				
25th Percentile Initial Third Party Review Time	31				
50th Percentile Initial Third Party Review Time	106				
75th Percentile Initial Third Party Review Time	385				
Maximum Initial Third Party Review Time	409				
Average Third Party Hold Time (Calendar Days)	101				
25th Percentile Third Party Hold Time	0				
50th Percentile Third Party Hold Time	69				
75th Percentile Third Party Hold Time	122				
Maximum Third Party Hold Time	341				
Average Total Third Party Review Time (Calendar Days)	277				
25th Percentile Total Third Party Review Time	42				
50th Percentile Total Third Party Review Time	276				
75th Percentile Total Third Party Review Time	502				
Maximum Total Third Party Review Time	531				
Average Total FDA Review Time (Calendar Days)	46				
25th Percentile Total FDA Review Time	23				
50th Percentile Total FDA Review Time	34				
75th Percentile Total FDA Review Time	75				
Maximum Total FDA Review Time	88				
Average Total Time to Decision from FDA Receipt (Calendar Days)	146				
25th Percentile Total TTD from FDA Receipt	23				
50th Percentile Total TTD from FDA Receipt	103				
75th Percentile Total TTD from FDA Receipt	210				
Maximum Total TTD from FDA Receipt	416				
Average Total Time to Decision from Third Party Receipt (Calendar Days)	322				
25th Percentile Total TTD from Third Party Receipt	72				
50th Percentile Total TTD from Third Party Receipt	314				
75th Percentile Total TTD from Third Party Receipt	562				
Maximum Total TTD from Third Party Receipt	619				

Page 44 of 45 www.fda.gov



Change Log

Date	Description
2018-January	Initial Report
2018-October	Added new 3PRO - ADAS
2018-October	Added boxplot legend
2019-January	Added new 3PRO - BDC
2019-January	Updated timeline graphic
2019-January	Added reporting by Fiscal Year and plots for individual 3PROs
2019-February-14	Process change for new second hold policy requiring concurrence from the 510(k) Third Party FDA staff. This change may affect Average Holds and the rate of NSE decisions.
2019-April	Added cumulative submission count graph
2019-April	Clarified definitions to state reporting is for MDUFA decisions (SE or NSE)

Page 45 of 45 www.fda.gov