

How to Use the FDA 506J Notification Webform

Center for Devices and Radiological Health August 2021

Contents

Introduction	1
Notification Information	
Identifier Information	2
Reason(s) for discontinuance or interruption	5
Duration of discontinuance or interruption	6
COVID-19 pandemic-specific inquiries	8
Additional Information, including possible mitigations	10
Production Capacity and Market Share for this FEI and product code	12
End of Form and Attachments	12
Submitting a Spreadsheet	13
If voluntarily indicating no interruption or permanent discontinuance	13
Error Messages	14



Introduction

The purpose of this document is to provide step-by-step instructions on how to input information into the 506J Notification Webform for the purposes of submitting a notification of interruption or permanent discontinuance of certain devices under section 506J of the Food, Drug, and Cosmetic Act (FD&C Act). This document provides information about the fields in which information should be entered, troubleshooting issues, and potential error messages which may be displayed. Please note that the 506J Notification Webform is one method to submit a 506J notification to FDA. While not all of the information in the webform is required to submit a 506J notification, information that is marked with an asterisk (*) must be provided in the webform for it to be transmitted to the agency.

Please use Chrome, Microsoft Edge, or Firefox to fill out the webform. The webform is incompatible Internet Explorer.

Notification Information

Notification Information

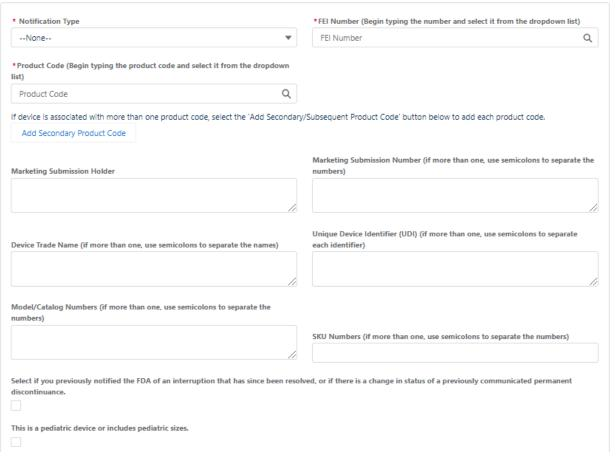
* Submitter First Name	* Submitter Last Name
* Submitter Email Address	* Submitter Phone
* Submitter Company Name	

- Submitter First Name Type your first name into this field (character limit: 25)
- Submitter Last Name Type your last name into this field (character limit: 25)
- Submitter Email Address Type your email address into this field (character limit: 80)
- Submitter Phone Type phone number into this field (character limit: 40)
- Submitter Company Name Type full Owner/Operator name into this field. This field can be expanded by dragging the bottom right corner of the field up and down. (character limit 255)



Identifier Information

Identifier Information



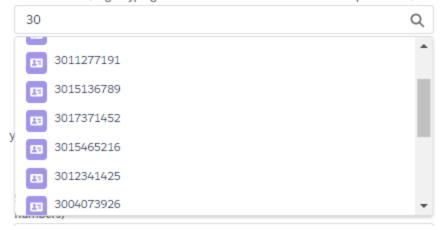
• Notification Type –Select the drop-down arrow and select "Initial" or "Update." "Initial" indicates the submission is the FIRST from the Manufacturer for the specific FEI number or product code. "Update" indicates that the Manufacturer has followed-up on the first submission to the FDA for specific FEI number or product code.



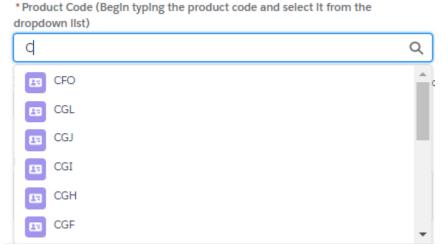
• FEI Number – Begin typing your FEI number and then select it from the dropdown list by Selecting in the list. Once selected the FEI number will display with the icon next to the number.



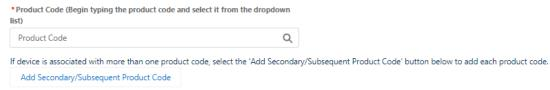
* FEI Number (Begin typing the number and select it from the dropdown list)



- If your FEI number does does not appear, verify that you have the correct FEI number with the Establishment Registration and Device Listing database or the FEI Portal, see FAQs for more details
- If you have verified you have the correct FEI number and it is still not appearing in the list contact the Agency at <u>CDRHManufacturerShortage@fda.hhs.gov</u> and include "Question" in the subject line of the email
- Product Code Begin typing your product code and select it from the dropdown list. Once selected, the product code will display with the icon next to the number.



- If you do not know your product code, you can find that information in the <u>Establishment Registration and Device Listing database</u>.
- If your device has subsequent/secondary product codes, select "Add Secondary/subsequent Product Code" and follow the steps above



 If you have entered subsequent/secondary product codes in error, select the trash can icon to the right of the extra Product Code fields (this icon only appears for subsequent/secondary product codes)



- o If your product code is not available, please contact the FDA for further instruction at <u>CDRHManufacturerShortage@fda.hhs.gov</u> and include "Product Code" in the subject line. Include your name, organization, and contact information and an FDA team member will contact you with instructions on how to submit your notification.
- Marketing Submission Holder In the case that the original submission has been transferred or

Marketing Submission Number – Type the submission number for the product. If there is more than one submission number associated with your product, separate them with semicolons (;). This field can be expanded by dragging the bottom right corner of the field up and down. (character limit: 255) Marketing Submission Number (if more than one, use semicolons to separate the numbers) Device Trade Name – Type the device trade name. If there is more than one, separate them wit semicolons (;). This field can be expanded by dragging the bottom right corner of the field up and down. (character limit: 20,000) Device Trade Name (If more than one, use semicolons to separate the names) UDI- Type the Unique Device Identifier (UDI). If there is more than one, separate them with semicolons (;). This field can be expanded by dragging the bottom right corner of the field up and down. (character limit: 5,000) Unique Device Identifier (UDI) (if more than one, use semicolons to separate each identifier)		Marketing Submission Holder
than one submission number associated with your product, separate them with semicolons (;). This field can be expanded by dragging the bottom right corner of the field up and down. (character limit: 255) Marketing Submission Number (if more than one, use semicolons to separate the numbers) Device Trade Name — Type the device trade name. If there is more than one, separate them wit semicolons (;). This field can be expanded by dragging the bottom right corner of the field up and down. (character limit: 20,000) Device Trade Name (If more than one, use semicolons to separate the names) UDI— Type the Unique Device Identifier (UDI). If there is more than one, separate them with semicolons (;). This field can be expanded by dragging the bottom right corner of the field up and down. (character limit: 5,000) Unique Device Identifier (UDI) (if more than one, use semicolons to separate		
Marketing Submission Number (if more than one, use semicolons to separate the numbers) Device Trade Name — Type the device trade name. If there is more than one, separate them wit semicolons (;). This field can be expanded by dragging the bottom right corner of the field up and down. (character limit: 20,000) Device Trade Name (If more than one, use semicolons to separate the names) UDI— Type the Unique Device Identifier (UDI). If there is more than one, separate them with semicolons (;). This field can be expanded by dragging the bottom right corner of the field up and down. (character limit: 5,000) Unique Device Identifier (UDI) (if more than one, use semicolons to separate	than or This fie	ne submission number associated with your product, separate them with semicolons (;). eld can be expanded by dragging the bottom right corner of the field up and down.
semicolons (;). This field can be expanded by dragging the bottom right corner of the field up and down. (character limit: 20,000) Device Trade Name (If more than one, use semicolons to separate the names) UDI— Type the Unique Device Identifier (UDI). If there is more than one, separate them with semicolons (;). This field can be expanded by dragging the bottom right corner of the field up and down. (character limit: 5,000) Unique Device Identifier (UDI) (if more than one, use semicolons to separate	(charac	Marketing Submission Number (if more than one, use semicolons to separate the
semicolons (;). This field can be expanded by dragging the bottom right corner of the field up and down. (character limit: 20,000) Device Trade Name (If more than one, use semicolons to separate the names) UDI— Type the Unique Device Identifier (UDI). If there is more than one, separate them with semicolons (;). This field can be expanded by dragging the bottom right corner of the field up and down. (character limit: 5,000) Unique Device Identifier (UDI) (if more than one, use semicolons to separate		
UDI— Type the Unique Device Identifier (UDI). If there is more than one, separate them with semicolons (;). This field can be expanded by dragging the bottom right corner of the field up and down. (character limit: 5,000) Unique Device Identifier (UDI) (if more than one, use semicolons to separate	semico	plons (;). This field can be expanded by dragging the bottom right corner of the field up
semicolons (;). This field can be expanded by dragging the bottom right corner of the field up and down. (character limit: 5,000) Unique Device Identifier (UDI) (if more than one, use semicolons to separate		Device Trade Name (If more than one, use semicolons to separate the names)
semicolons (;). This field can be expanded by dragging the bottom right corner of the field up and down. (character limit: 5,000) Unique Device Identifier (UDI) (if more than one, use semicolons to separate		
	semico	plons (;). This field can be expanded by dragging the bottom right corner of the field up

Model/Catalog Numbers – Type the model or catalog numbers. If there is more than one, separate them with semicolons (;). This field can be expanded by dragging the bottom right corner of the field up and down. (character limit: 20,000)

> Model/Catalog Numbers (If more than one, use semicolons to separate the numbers)



• SKU Numbers – Type the SKU numbers. If there is more than one, separate them with semicolons (;). (character limit: 255)

SKU Numbers (If more than one, use semicolons to separate the numbers)	

• For an interruption that has since been resolved, or if there is a change in status of a previously communicated permanent discontinuance, select the box under the question. Selecting this box will end the form and give you the option to add another entry, submit and close, or add files

Select if you previously notified the FDA of an interruption that has since been resolved, or if there is a change in status of a previously communicated permanent discontinuance.



Submit and close Submit and add attachments

Add another entry

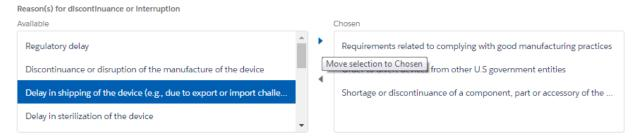
For a pediatric device –Select the box under the question if the device is a pediatric device or comes in a pediatric size



Reason(s) for discontinuance or interruption

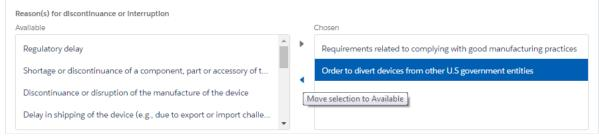
Reason(s) for discontinuance or interruption Reason(s) for discontinuance or Interruption Available Requirements related to complying with good manufacturing prac... Regulatory delay Order to divert devices from other U.S government entities Shortage or discontinuance of a component, part or accessory of t... Other reasons not listed

Reason(s) for discontinuance or interruption – Select the reason(s) for the discontinuance or interruption by selecting the reason from the list available and selecting the right arrow between the "Available" and "Chosen" boxes. Multiple reasons can be moved at once by holding the control (Ctrl) key while selecting. You can scroll through all the options by using the small scroll bar on the right of the "Available" box.

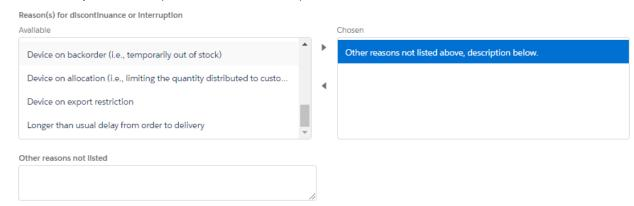




• If a reason is incorrectly selected, it can be removed by selecting the reason and then selecting the left arrow between the "Available" and "Chosen" boxes.



• If none of the reasons listed under the "Available" box describe the reason for your discontinuance or interruption, a text box is available for you to type a different reason that fits your situation. Select "Other reasons not listed above, description below" and then enter information into the provided text box. This field can be expanded by dragging the bottom right corner of the field up and down. (character limit: 20,000)




Duration of discontinuance or interruption

Duration of discontinuance or interruption

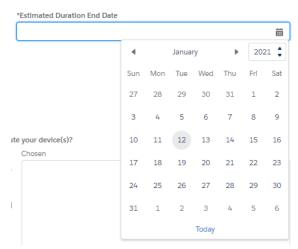


• Estimated Duration Start Date –Select this field and use the calendar that appears and select the approximate start date of your discontinuance or interruption. The month can be changed by selecting the left and right arrows at the top; the year can be changed by selecting the field and selecting the correct year. If the exact start date is not known, but the month/year is known, enter the first day of the month.





• Estimated Duration End Date –Select this field and use the calendar that appears and select the approximate end date of your discontinuance or interruption. The month can be changed by selecting the left and right arrows at the top; the year can be changed by selecting the field and selecting the correct year. If the end date is not known, but the month/year is known, enter the last day of the month. The estimated end date must be after the estimated start date if one is provided.



• Estimated Duration Other – If the duration of your discontinuance or interruption cannot be estimated to a date, this field can be utilized to type a response to describe the estimated duration. This field can be expanded by dragging the bottom right corner of the field up and down. (character limit: 20,000)



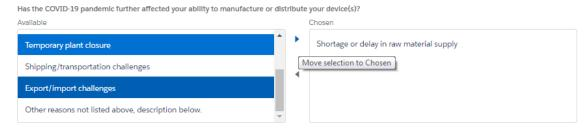


COVID-19 pandemic-specific inquiries

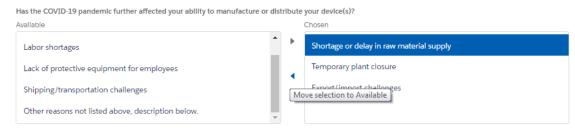
--None--

COVID-19 pandemic-specific inquiries Has the COVID-19 pandemic further affected your ability to manufacture or distribute your device(s)? Available Chosen b Labor shortages Lack of protective equipment for employees Shortage or delay in raw material supply Additional details of issue(s). If yes, describe the impact and supplier(s), including how reliance on critical suppliers affected by the COVID-19 pandemic might adversely impact your ability to manufacture device(s), and names of your critical supplier(s). If your information will not fit in this text box, provide the information as an attachment. Do you rely on any critical suppliers that might be affected by the COVID-19 pandemic?

Has the COVID-19 pandemic further affected your ability to manufacture or distribute your device(s)? – Select the reason(s) that have impacted your ability to manufacture or distribute your device(s) by selecting the reason from the list available and selecting the right arrow between the "Available" and "Chosen" boxes. Multiple reasons can be moved at once by holding the control (Ctrl) key while selecting. You can scroll through all the options by utilizing the small scroll bar on the right of the "Available" box.



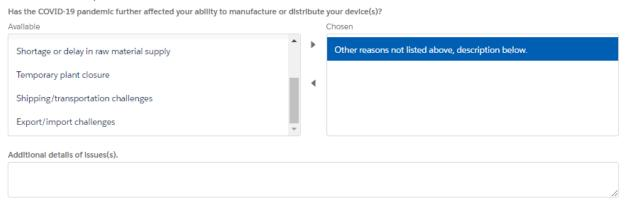
• If a reason is chosen accidentally, use the left arrow between the "Available" and "Chosen" boxes to remove a chosen reason.



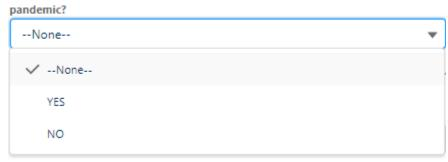
If none of the reasons listed under "Available" describe the reason for your discontinuance or
interruption, a text box is available for you to type a different reason that fits your situation.
 Select "Other reasons not listed above, description below" if you are going to use this text box.



This field can be expanded by dragging the bottom right corner of the field up and down. (character limit: 20,000)



Do you rely on any critical suppliers that might be affected by the COVID-19 pandemic? – The
default answer for this question is "None"; to select "Yes" or "No," use the drop-down menu.
Do you rely on any critical suppliers that might be affected by the COVID-19



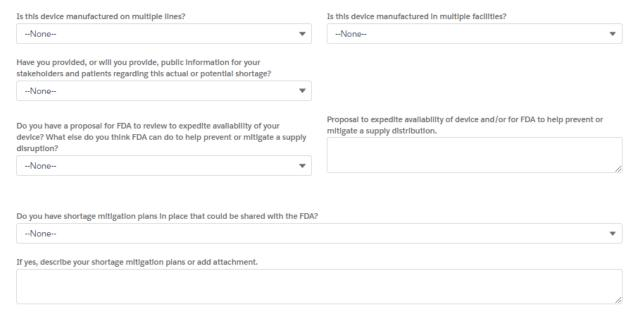
• If "Yes" is selected, provide a description in the text field to the right of this question. If your answer does not fit in the text field, provide information as an attachment. There is an "Add files" button at the bottom of this form to upload files as attachments. This field can be expanded by dragging the bottom right corner of the field up and down. (character limit: 32,768)





Additional Information, including possible mitigations

Additional Information, including possible mitigations



• Is this device manufactured on multiple lines – The default answer for this question is "None"; to select "Yes" or "No," use the drop-down menu.



• Is this device manufactured in multiple facilities – The default answer for this question is "None;" to select "Yes" or "No," use the drop-down menu.

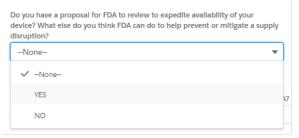


• Have you provided, or will you provide public information to your stakeholders and patients regarding this actual or potential shortage? – The default answer for this question is "None;" to select "Yes" or "No," use the drop-down menu.

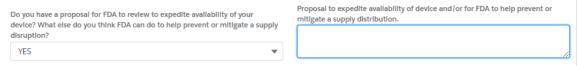


• Do you have a proposal for FDA to review to expedite availability of your device? – The default answer for this question is "None;" to select "Yes" or "No," use the drop-down menu.





If "Yes" is selected, you may provide a description in the text field to the right of this question with your proposal to expedite availability of the device and/or for FDA to help prevent or mitigate a supply distribution. If your answer does not fit in the text field, provide information as an attachment. There is an "Add files" button at the bottom of this form to upload files as attachments. This field can be expanded by dragging the bottom right corner of the field up and down. (character limit: 32,768)



• Do you have shortage mitigation plans in place that could be shared with FDA – The default answer for this question is "None;" to select "Yes" or "No," use the drop-down menu.



• If "Yes" is selected, provide a description in the text field below this question. If your answer does not fit in the text field, provide information as an attachment. There is an "Add files" button at the bottom of this form to upload files as attachments. This field can be expanded by dragging the bottom right corner of the field up and down. (character limit: 32,768)





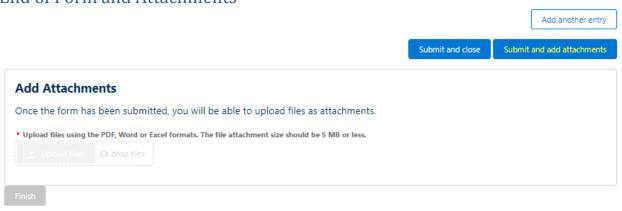
Production Capacity and Market Share for this FEI and product code

Production Capacity and Market Share for this FEI and product code

Estimated US market share (%) for this device	Average Historic Production Volume per Month
Average Historic US Distribution per Month	Current Production Volume per Month
Current US Distribution per Month	Maximum Production Volume per Month
How much device inventory do you have? Enter in individual units (eaches).	

- Estimated US market share (%) for this device Enter a number between 0 100 (character limit: unlimited but numerical values only)
- Average Historic Production Volume per Month Enter a number (character limit: 14 numbers)
- Average Historic US Distribution per Month Enter a number (character limit: 14 numbers)
- Current Production Volume per Month Enter a number (character limit: 14 numbers)
- Current US Distribution per Month Enter a number (character limit: 14 numbers)
- Maximum Product Volume per Month Enter a number (character limit: 14 numbers)
- How much device inventory do you have? –Enter a number that approximates how much inventory you currently have in individual units (eaches). This field can be expanded by dragging the bottom right corner of the field up and down. (character limit: 20,000)

End of Form and Attachments



- At the end of this form, there are three options:
 - Add another entry if you have another interruption or discontinuance to report, for a
 different product code or a different FEI number, select this option to enter this form
 and create another, with some fields pre-populated
 - Submit and close if you are done entering interruptions or discontinuances, select this
 option to submit the form to FDA and close the window
 - Submit and add attachments if you would like to provide more information that was not captured in the form or a section of the form did not have enough space for you to provide your full answer, select "Submit and add files add attachments" and the Add Attachments section will become available. You can upload a PDF, Word, or Excel file,

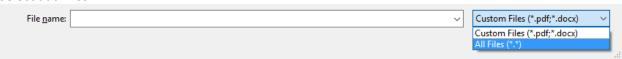


the file size cannot exceed 5 MB per file. When you are done uploading files, select the "Finish" button



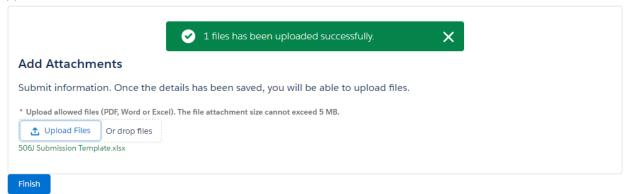
Submitting a Spreadsheet

- To submit notification with a spreadsheet, fill out the <u>spreadsheet template</u>. See: <u>How to Use</u> <u>the 506J Notification Spreadsheet Template</u> for help.
- Select add files.



Select the template spreadsheet you filled with your information

 Files successfully uploaded with appear below the Upload Files button and a green banner will appear

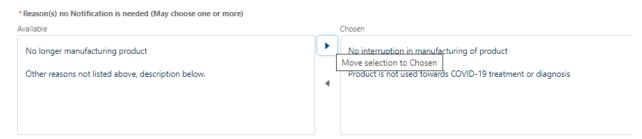


If voluntarily indicating no interruption or permanent discontinuance

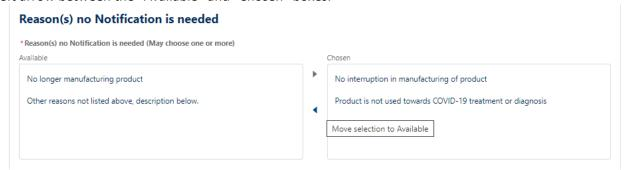
• Voluntarily Indicate Currently No Notification Under 506J – You may wish to voluntarily indicate that you are not currently experiencing an interruption or permanent discontinuance in manufacturing for a device that requires the submission of a 506J notification. Information that is marked with an asterisk (*) must be provided for it to be transmitted to the agency. Indicate whether you are not experiencing an interruption or permanent discontinuance by selecting the reason from the list and selecting the right arrow between the "Available" and "Chosen" boxes. Multiple reasons can be moved at once by holding the control (Ctrl) key while selecting. You can scroll through all the options by utilizing the small scroll bar on the right of the "Available" box.



Reason(s) no Notification is needed



• If a reason is incorrectly selected, it can be removed by selecting the reason and then selecting the left arrow between the "Available" and "Chosen" boxes.



Error Messages

Enter a valid value

This error occurs when text is entered into a field that is expecting a numerical value. These
fields are mainly in the Production Capacity and Market Share and FEI field.

Average Historic US Distribution per Month

m

Enter a valid value.

Product Code not found see FAQ

• This error occurs when the product code that is being entered is not one of the <u>device types that</u> <u>currently require notification under section 506J</u> of the FD&C Act.

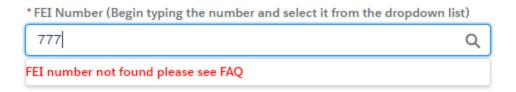


* Product Code (Begin typing the product code and select it from the

FEI number not found see FAQ

• This error occurs when the FEI number entered is either not entered correctly or is not registered as a device establishment in the webform. You can <u>look up your FEI number in the</u> Establishment Registration and Device Listing database or the FEI Search portal.





Enter a value

• This error occurs when a required field has not been completed.

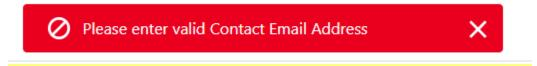


You have entered an invalid format

• This error occurs when a valid email address is not entered. The email address should include the @ symbol with text before and after.

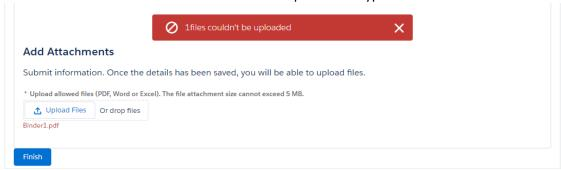


• This error also occurs when a valid email address is not entered. The email address should include a domain name (.com, .gov, .edu, etc.)



Upload errors

• The size of the file exceeded 5 MB or is an incompatible file type



Your entry does not match the allowed format MMM d, yyyy

• This error occurs when a date is typed into the start date or end date fields instead of utilizing the pop-up calendar and selecting the appropriate date. Use the pop-up calendar to select the date.



*Estimated Duration End Date



Your entry does not match the allowed format MMM d, yyyy.

Estimated duration start date should be less than estimated duration end date

• This error occurs when an end date is reported at a time prior to the reported start date.



Required field errors

These errors occur when required fields have not been completed.

